State of New Jersey Emergency Medical Dispatch Guidecards



February 11, 2020

ALERTS

2019 Novel Coronavirus



Approved by the State of New Jersey Department of Health Office of Emergency Medical Services http://www.state.nj.us/health/ems

Adopted by the
State of New Jersey
Office of Information Technology
Office of Emergency Telecommunications Services
http://www.nj.gov/911
February 2020

Check for current NJDOH ALERTS at

 $http://nj.gov/911/home/highlights/EMD\%20Guidec\\ ards\%202016\%20FINAL\%20V2.pdf$

ALERTS

2019 Novel Coronavirus

For patients who are short of breath/have a fever/are coughing AND travelled outside the United States within the past two weeks, please alert responders that the patient may have a "Possible Infectious Respiratory Illness" and to use contact and respiratory precautions.

Interim Guidance

https://www.cdc.gov/coronavirus/2019ncov/hcp/guidance-for-ems.html

If a more detailed interrogation is needed go to:

INFECTIOUS DISEASE

If PSAP call takers advise that the patient is suspected of having 2019-nCoV, ADVISE ALL RESPONDERS (Police, Fire, EMS, any others directly or through their dispatch) TO USE P.P.E.

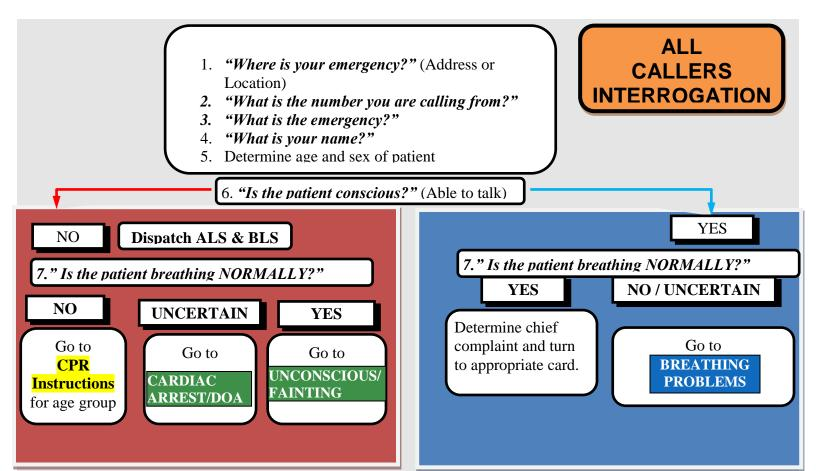
Anyone from the general public with questions should be instructed to call The Hotline 1-800-222-1222 (NJ Poison Control)

DISPATCH

C

U

R R E



ALL CALLERS INTERROGATION - Page 1 of 1 (01/12)

ANIMAL BITES

K

Ε

Υ

Q U

Ε

s

T

0 N S

D

S

P A T

C H State of New Jersey EMD Guidecards Version 02/16

"Is the animal contained?"

"What type of animal bit the patient?"

"Is the patient short of breath or does it hurt to breathe?"

"What part of the body was bitten?"

"Is the patient bleeding?"

IF YES, Go to: BLEEDING/LACERATION

"How long ago did they receive the bite?"

BLS DISPATCH

SIMULTAN	NEOUS ALS/BLS	

Unconscious/not breathing normally.

Decreased level of consciousness.

Uncontrolled bleeding, after attempts to control.

Serious neck or face bites from animal attacks.

Bites from known poisonous animals.

Controlled bleeding.

Swelling at bite site.

Bite below neck, non-poisonous.

ANIMAL BITES Pre-Arrival Instructions

Contain the animal, if possible. Lock away any pets.

If severe bleeding go to BLEEDING/LACERATION Pre-Arrival Instructions

If little or no bleeding, irrigate human and animal bites with copious amounts of water.

Have the patient lie down, Cover patient with blanket and try to keep them calm.

For snake bites:

Apply direct pressure to the wound.

Do not elevate extremity.

Do not use ice.

Do not attempt to remove venom.

For jellyfish stings:

Wash with vinegar or baking soda.

If the patient's condition changes, call me back.

Monitor for shock, Go To: TRAUMATIC INJURY

Prompts

Has law enforcement been notified?

Has Animal Control been notified?





ASSAULT / DOMESTIC, SEXUAL

State of New Jersey EMD Guidecards Version 02/16

"Is the assailant nearby?"

"Are you safe?"

K

Ε

Q

U

Ε S

T

0 Ν S

D

S

Р

A T

C н "Was it a physical assault vs. sexual assault?"

"How was the victim assaulted?" (Stabbing, gunshot or major trauma go to appropriate card)

"What part of the patient is injured?"

"Is the patient bleeding?"

IF YES, Go to BLEEDING/LACERATION

SIMULTANEOUS ALS/BLS

Unconscious/not breathing normally.

Decreased level of consciousness. Crushing injury (except to hands or feet.)

Puncture injury (head, neck, torso, thigh.) Multiple extremity fractures.

Femur (thigh) fracture.

Uncontrolled bleeding.

BLS DISPATCH

Penetrating/crushing injury to hands or feet.

Isolated extremity fracture. Minor injuries.

Unknown injuries.

Concerned caller without apparent injuries to victim.

Police request stand-by/check for injuries.

ASSAULT / DOMESTIC, SEXUAL **Pre-Arrival Instructions**

Remain in a safe place, away from the assailant.

Obtain description of assailant(s),

Have the patient lie down, Cover patient with blanket and try to keep them calm.

Do not touch weapons.

Monitor for shock, Go To: TRAUMATIC INJURY

Advise patient not to change clothing, bathe or shower.

Keep patient warm.

Gather patient medications, if possible.

Do not allow the patient any food or drink.

If the patient's condition changes, call me back.

Prompts

Has law enforcement been notified? Relay details of incident and description of assailant(s).

Sexual Assault- non-injured, Follow County SART Protocols

Domestic Violence- non-injured, Follow local police protocols



BLEEDING / LACERATION

"Where is the bleeding from?"

If the patient is female with vaginal bleeding "Could she be pregnant?"

If YES, go to PREGNANCY/CHILDBIRTH

"Does she have pain in the abdomen" If YES consider | ABDOMINAL PAIN State of New Jersey EMD Guidecards Version 02/16

"How much blood can you see?"

"How long have they been bleeding?"

"Is blood squirting out?" (arterial bleeding)

"Is the patient a hemophiliac (a bleeder)?"

"Has the patient recently traveled outside of the state/country?"

IF YES: "Where?" (Check ALERTS)

SIMULTANEOUS ALS/BLS

Decreased level of consciousness.

Any arterial bleeding.

Bleeding with history of Hemophilia.

Rectal bleeding with significant blood loss.

Vomiting blood or coffee ground material.

Bleeding from mouth with difficulty breathing.

Bleeding from the neck, groin, or armpit with significant blood loss.

Vaginal bleeding if over 20 weeks pregnant, associated with lower abdominal pain or fainting.

BLS DISPATCH

Minor bleeding from any other area that can be controlled by direct pressure.

D S Р A T C н

K

Е Υ

Q

U Ε

S

T

0

N

S

BLEEDING / LACERATION Pre-Arrival Instructions

If bleeding, use clean cloth and apply pressure directly over wound. Do not remove. If cloth becomes soaked, add more to what is already there. Elevate bleeding extremities. IF Tourniquet is available apply following instructions on package.

If nosebleed, tell the patient to apply direct pressure by pinching the nose tightly between their index finger and thumb, sit forward and hold it until help arrives. Attempt to spit out blood, swallowing may make patient nauseous.

Locate any amputated part(s) and place in clean plastic bag, **NOT ON ICE.**

If teeth, locate, **DO NOT** touch the root, and place them in container with milk or clean water.

Have the patient lie down, Cover patient with blanket and try to keep them calm.

Monitor for shock, Go To: TRAUMATIC INJURY

Advise patient not to move, eat or drink anything.

Gather patient medications, if possible.

If the patient's condition changes, call me back.

Prompts

Any bleeding that cannot be controlled by direct pressure should be considered critical.

Use of tourniquets cannot be properly instructed over the phone. They should be used only by people who have had proper training.



BURNS

"How was the patient burned?"

THERMAL

"Is anything on the patient still burning?" If YES, Stop the burning.

"Place burned area in cool water (not ice), if convenient"

ELECTRICAL

Go to ELECTROCUTION

State of New Jersey EMD Guidecards Version 02/16

CHEMICAL

"What chemical caused the burn?"

"Where is the patient burned?"

IF HEAD OR FACE:

"Is the patient short of breath, coughing or does it hurt to breathe?"

"Is the patient having difficulty swallowing?"

"Are there burns around their mouth and nose?"

"Are there any other injuries?"

SIMULTANEOUS ALS/BLS

Decreased level of consciousness. Burns to airway, nose, mouth.

Hoarseness, difficulty talking or swallowing.

Burns over 20% of body surface.

Electrical Burns/electrocution from 220 volts or greater power lines/panel boxes.

2nd & 3rd degree burns (partial or full thickness) to

Palms (hands) Soles (feet) Groin

BLS DISPATCH

Less than 20% body surface burned. Spilled hot liquids.

Chemical burns to eyes.

Chemical builts to eyes.

Small burn from match, cigarette.

Household electric shock.

Battery explosion.

Freezer burns.

QUESTIONS

D

S

Р

A T

C

н

K

E Y

BURNS Pre-Arrival Instructions

THERMAL

Place burned area in cool water (not ice), if convenient

CHEMICAL

Have patient remove contaminated clothing, if possible. If chemical, get information on chemical (MSDS Sheet if available).

If chemical is powder, brush off, no water.

Flush chemical burns from eyes with water.

Remove contact lenses if present.

Gather patient medications, if possible.

If the patient's condition changes, call me back.

Rule of Nines 14% 9% 36% 9% 18% 18% 16% 16% 18% 18% 18% Adult

Prompts

Dispatch Fire Department/HAZMAT, according to local protocol.

Check NJ DOH Website for Burn Centers



EYE PROBLEMS / INJURIES

State of New Jersey EMD Guidecards Version 02/16

"What caused the injury?"

K

E Y

Q U

Ε

S T

0 N "Is eyeball cut open or leaking fluid?"

"Are there any other injuries?"
If YES go to appropriate Guidecard

	SIMULTANEOUS ALS/BLS	BLS DISPATCH		
D I S P A T C H	Unconscious/not breathing normally. Decreased level of consciousness. Uncontrolled bleeding.	Any eye injury.		

EYE PROBLEMS / INJURIES Pre-Arrival Instructions

Do not remove any penetrating objects.

If eyeball is cut or injured, do not touch, irrigate, or bandage.

If a chemical injury, flush immediately with water. Continue until help arrives. Remove contact lenses.

Advise patient not to move.

Have patient **SIT** down.

Monitor for shock, Go To:

TRAUMATIC INJURY

Cover patient with blanket and try to keep them calm.

Nothing to eat or drink.

Gather patient medications, if possible.

If the patient's condition changes, call me back.

Prompts

Removing object from the eye, direct pressure or flushing with water may cause further damage.

Large penetrating objects can cause damage to the upper airway. Monitor patient for breathing difficulties.



FALL VICTIM

State of New Jersey EMD Guidecards Version 02/16

"How far did the patient fall?"

"What kind of surface did the patient land on?"

"Are there any obvious injuries? What are they?"

"Did the patient complain of any pain or illness just prior to the fall?"

" Is the patient able to move their fingers and toes?"

(Do not have them move any other body part).

"Is the patient bleeding?"

IF YES, Go to BLEEDING/LACERATION

SIMULTANEOUS ALS/BLS

Decreased level of consciousness.

Signs/symptoms of shock.

Falls greater than 10 feet.

Falls associated with or preceded by pain, discomfort in chest, dizziness, headache, or diabetes.

Patient paralyzed.

Uncontrolled bleeding.

Multiple extremity fractures.

Femur (thigh) fracture.

BLS DISPATCH

Unconscious, but now conscious without critical symptoms.

Falls less than 10 feet.

Neck or back pain without critical symptoms.

Controlled bleeding.

Cuts, bumps, or bruises.

Isolated extremity fracture.

K E Y

Y QUESTION

S

D

S

Р

A T

C

н

FALL VICTIM Pre-Arrival Instructions

Do not move the patient if there are no hazards.

No food or drink.

Advise patient not to move

Gather patient medications, if possible.

Monitor for shock, Go To: TRAUMATIC INJURY

If the patient's condition changes, call me back.

Have the patient lie down, Cover patient with blanket and try to keep them calm.

Prompts

Is Rescue needed?

If unconscious, go to UNCONSCIOUS/BREATHING NORMALLY AIRWAY CONTROL

If unconscious, <u>NOT</u> breathing normally, go to CPR for appropriate age group.



HEAT / COLD EXPOSURE

State of New Jersey EMD Guidecards Version 02/16

"What happened?"

"What was the source of the heat or cold?"

Heat Related

"Is the patient sweating profusely?"

"Is the patient confused, disoriented or acting strange?"

"Is the patient having hallucinations?"

"Is the patient dizzy, weak, or feeling faint?"

Cold Related

"Can the patient be moved to a warm area?"

"What was the length of exposure?"

"Is the patient complaining of pain? If so, where?"

"Are there any obvious injuries?"

"Is the patient taking any medications?"

SIMULTANEOUS ALS/BLS

BLS DISPATCH

D I S P A T C H

K

Ε

Υ

Q

U

Ε

S

T

0

Ν

S

Decreased level of consciousness. High body temperature **without** sweating. Confused/disoriented/hallucinations.

Fainting (Syncope).

Cold Water Submersion.

Narcotics and Psych Medications may exacerbate and/or mask symptoms

Patient with uncontrollable shivering. Heat Exhaustion:

Nausea, vomiting, fatigue, headaches, muscle cramps, dizziness, **with no critical symptoms.**

HEAT / COLD EXPOSURE Pre-Arrival Instructions

Remove from hot/cold environment if possible.

Heat Related

If patient is over-heated, have them lie down in a cool place. Loosen clothing to assist cooling.

Nothing by mouth if heat stroke is indicated or there is a decrease of consciousness.

Cold Related

If patient is cold and dry, move to a warm environment and cover patient.

If patient is cold and wet, move to a warm environment, remove clothing and cover patient.

Do not rub frostbitten extremities.

Gather patient medications, if possible.

If the patient's condition changes, call me back.

Prompts

Heat Exhaustion:

Nausea, vomiting, fatigue, headache, muscle cramps and dizziness.

Heat Stroke:

High body temperature, absence of sweating, rapid pulse, strange behavior, hallucinations, agitation, seizure and/or coma.



INDUSTRIAL ACCIDENTS

State of New Jersey EMD Guidecards Version 02/16

"What happened?"

If patient is trapped in or under an object:

"What part of the person is trapped?

"Are there any obvious injuries? What are they?"

If amputation:

"What part of the body has been amputated?"

"Do you have the amputated parts?

If bleeding: Go to BLEEDING/LACERATION

If burned: Go to BURNS

If Electrocution: Go to

ELECTROCUTION

"Is the patient able to move their fingers and toes?"

(**DO NOT** have them move any other parts of their body).

SIMULTANEOUS ALS/BLS

Decreased level of consciousness.

Accident with crushing or penetrating injury to: head, neck, torso, thigh.

Patient entrapped. PROMPT (Dispatch Rescue Unit) Amputation other than fingers/toes.

Patient paralyzed.

Uncontrolled bleeding.

Multiple extremity fractures.

Femur (thigh) fracture.

BLS DISPATCH

Unconscious, but now conscious without critical symptoms.

Amputation/entrapment of fingers/toes.

Neck or back pain without critical symptoms.

Controlled bleeding.

Cuts, bumps, or bruises.

Patient assist.

Involved in accident, no complaints.

EY QUESTI

0

Ν

S

D

S

Ø

A T

C

н

K

INDUSTRIAL ACCIDENTS Pre-Arrival Instructions

If machinery involved, turn it off (attempt to locate maintenance person).

Do not move patient if there are no hazards.

Advise patient not to move.

Do not enter a confined space to tend to the patient.

Have someone meet the ambulance to guide them to the patient.

Have the patient lie down, Cover patient with blanket and try to keep them calm.

Nothing to eat or drink.

Locate any amputated parts and place in clean plastic bag, **NOT ON ICE**.

If teeth, locate, **DO NOT** touch the root, place in milk or clean water.

Monitor for shock, Go to: TRAUMATIC INJURY

If the patient's condition changes, call me back.

Prompts

If unconscious, go to UNCONSCIOUS/BREATHING NORMALLY AIRWAY CONTROL.

If unconscious, <u>NOT</u> breathing normally, go to CPR for appropriate age group.

Is Fire Department /Rescue needed?



STABBING/GUNSHOT/ASSAULT

State of New Jersey EMD Guidecards Version 02/16

"What part(s) of the body is injured?"

"When did this happen?

K

E Y

Q

U

E S

T

0 N S

D

S

Р

A T

C H "Was it intentional or an accident?"
If intentional, "Is assailant still present?"

"What type of weapon was used?"

"Is the weapon still present?"

"Is more than one person injured?"

"Is there bleeding?"

IF YES, Go to BIFF

BLEEDING/LACERATION

_		_	
\sim 11 $^{\prime}$ 11	1 -T A N		IS/RIS

Unconscious/not breathing normally.
Decreased level of consciousness.

Uncontrolled Bleeding.

Leg injury above the knee.

Wounds to head neck, torso, or thigh.

Multiple Casualty Incident.

BLS DISPATCH

Wounds to the arms below the elbow or on the leg below the knee.

STABBING/GUNSHOT/ASSAULT **Pre-Arrival Instructions**

Tell caller to remain safe (beware of assailant).

Do not disturb the scene or move weapons.

Do not pull out any penetrating weapons.

Monitor for shock, Go to: TRAUMATIC INJURY

Have the patient lie down, Cover patient with blanket and try to keep them calm.

If the patient's condition changes, call me back.

Prompts

If unconscious, go to UNCONSCIOUS/BREATHING NORMALLY **AIRWAY CONTROL**

If unconscious, NOT breathing normally, go to CPR for appropriate age group.

Has law enforcement been notified?

Advise responders when scene is secure.



TRAUMATIC INJURY

State of New Jersey EMD Guidecards Version 02/16

"How was the patient injured?"

"Where is the patient injured?"

"Describe what happened."

" Is the patient bleeding?"

IF YES, Go to BLEEDING/LACERATION

Indications of Shock

"Is the patient's skin cool and clammy, mottled, or profusely sweating?"

"Is the patient's breathing rapid and shallow?"

"Are the patient's pupils dilated?"

"Does the patient appear confused?"

"Does the patient feel weak or fatigued?"

"Is the patient's mouth dry or do they feel thirsty?"

SIMULTANEOUS ALS/BLS

Unconscious/not breathing normally.

Decreased level of consciousness.

Penetrating/crushing injury to head, neck, torso, thigh.

Multiple extremity fractures.

Leg injury above the knee.

Uncontrolled bleeding.

Indications of shock.

BLS DISPATCH

Penetrating/crushing injury to hands or feet. Unknown or internal injuries without indication of shock.

Minor injuries.

Concerned caller without apparent injuries to victim.

Isolated extremity fracture.

Police request stand-by/check for injuries.

K Е Υ Q U Ε S т

0

Ν

S

D

S

Р

Α Т

C

н

TRAUMATIC INJURY Pre-Arrival Instructions

Do not move patient, unless there are hazards to the patient.

Do not remove or touch impaled object.

Monitor for shock:

Skin cool and clammy or mottled, rapid shallow breathing, fatigue, altered mental state, dilated pupils.

Use care not to obstruct the airway or breathing.

Have the patient lie down, Cover patient with blanket and try to keep them calm.

Do not disturb anything.

Gather patient medications, if possible.

Locate any amputated parts and place in clean plastic bag, **NOT ON ICE**.

If teeth, locate, **DO NOT** touch the root, place in milk or clean water.

If the patient's condition changes, call me back.

Prompts

If unconscious, go to UNCONSCIOUS/BREATHING NORMALLY AIRWAY CONTROL.

If unconscious, **NOT** breathing normally, go to CPR for appropriate age group.

Is Law Enforcement and/of Fire Rescue needed?



VEHICULAR COLLISIONS

"Did you stop or drive by?"

"What type of vehicle(s) are involved?"

"How many patients are injured?"

"Are all of the patients free of the vehicle?"

"Is anyone trapped in the vehicle?"

"Was anyone thrown from the vehicle?"

State of New Jersey EMD Guidecards Version 02/16

"Are there any hazards present?" (Is the scene safe?) Is there:

Fire?

Fluids leaking? (Consider HAZMAT) Wires down?

"Describe what happened." "Did the airbags deploy?" "How fast was the vehicle moving?"

As injuries or medical conditions become known go to appropriate Guidecard(s).

SIMULTANEOUS ALS/BLS

anta di inicoria a coitla fallaccia a manala aciaman

Reported injuries with following mechanisms:

Vehicle vs. immovable objects.

Vehicles involved in head-on or T-bone collision.

Car vs. pedestrian, motorcycle or bicycle.

Patient(s) trapped or ejected.

Vehicle roll over.

Critical criteria – injuries to head, neck, torso, thigh. Multiple Casualty Incident.

BLS DISPATCH

Accident with injury, no critical criteria. Police request stand-by/check for injuries.

ON S DISPAT

С

н

K

Ε

Υ

Q

U E

S

T

VEHICULAR COLLISIONS Pre-Arrival Instructions

Do not approach vehicle if any indication of fire, downed wires or other hazards.

If able to enter crash scene, **DO NOT** move patient(s) unless there are hazards.

Monitor for shock, Go to: TRAUMATIC INJURY

If the patient's condition changes, call me back.

Prompts

Has Law Enforcement been notified?

Is Fire Department /Rescue/HAZMAT needed?

If caller can provide information about patient(s) go to appropriate Guidecard(s).

FOLLOW AIR MEDICAL DISPATCH GUIDELINES

ABDOMINAL PAIN

"Is the pain due to an injury to the patient?"

"How does the patient feel sitting up?"

"Is the pain above or below the belly button?"

If the patient is female between 12-50 years:

"Could she be pregnant?"

"Has there been vaginal bleeding?" If yes,

"How much?

"Has she said she felt dizzy?"

State of New Jersey EMD Guidecards Version 02/16

"Has the patient vomited?"

If yes, "What does the vomit look like?"

"Are the patient's bowel movements black and tarry?"

"Is the patient wearing a Medic Alert tag?" If yes," What does it say?"

"Does the patient have Addisons Disease, recent trauma or any other medical or surgical history?"

"Has the patient recently traveled outside of the state or country? IF YES: "Where?" (Check ALERTS)

SIMULTANEOUS ALS/BLS

Vomiting blood (red/dark red) or coffee ground-like substance.

Pain with prior history of Addisons disease or adrenal insufficiency.

Black tarry stool.

Lower abdominal pain, woman 12-50 years (if associated with dizziness or fainting or heavy vaginal bleeding).

Upper abdominal pain with prior history of heart problem. Abdominal pain with fainting or near fainting, patient over 50 yrs.

Fainting/near fainting when sitting. (hypotension)

BLS DISPATCH

Pain with vomiting. Flank pain (Kidney stone). Abdominal (non-traumatic). Pain unspecified.

D S P T C Н

K

Ε

Υ

Q

U

Ε

S

т

0

N

S

ABDOMINAL PAIN Pre-Arrival Instructions

Nothing to eat or drink.

Monitor for shock:

Skin cool and clammy or mottled, rapid shallow breathing, fatigue, altered mental state, dilated pupils.

Gather patient medications, if any.

If the patient's condition changes, call me back.

Symptoms of an Addison or "adrenal" crisis include:

- Severe vomiting and diarrhea
- Dehydration
- Low blood pressure
- Loss of consciousness

If not treated, an Addison crisis can be fatal.

Prompts Prompts	Short Report
If unconscious, go to UNCONSCIOUS/ BREATHING NORMALLY AIRWAY CONTROL. If unconscious, NOT breathing normally, go to CPR for appropriate age group.	Age Sex Specific location Chief complaint Pertinent related symptoms Medical/Surgical history, if any Other agencies responding Any dangers to responding units

ALLERGIES / STINGS

State of New Jersey EMD Guidecards Version 02/16

"Does the patient have a history of a reaction to anything?"

IF VES: "Describe the reaction the patient had

Q

U

Ε

S

T

0

N

IF YES: "Describe the reaction the patient had before."

"Is the patient having: difficulty swallowing?"

difficulty breathing?" or both?"

"Is the patient complaining of itching, hives, or rash?"

"Are the symptoms getting worse?"

"Is the patient wearing a Medic Alert tag?"
IF YES "What does it say?"

"How does the patient act when they sit up?"

S	rasii?			
	SIMULTANEOUS ALS/BLS	BLS DISPATCH		
DISPATCH	Unconscious/not breathing normally. Decreased level of consciousness. Difficulty breathing. Difficulty swallowing. Cannot talk in full sentences. Swelling in throat or on face. Fainting. History of severe reaction. Itching or hives in multiple areas.	Call delayed longer than 30 minutes with history of reaction. Concern about reaction, but no history. Reaction present for long time (hours), no difficulty breathing. Itching or hives in one area.		

ALLERGIES / STINGS Pre-Arrival Instructions

"Do you have a Epi-Pen or reaction kit?"
If Yes, "Have you used it as directed?"
If they have not used it, "Use it following the directions on the kit."

Brush the stinger off, if possible. Do not attempt to grasp stinger.

Apply ice to site of sting.

Have the patient rest in the most comfortable position.

Keep neck straight - remove pillows.

Watch patient for signs of difficulty breathing (slow breathing), or cardiac arrest. **Go to apppropriate GUIDECARD if indicated.**

Gather patient medications, if any.

If the patient's condition changes, call me back.

Prompts	Short Report
If unconscious, go to UNCONSCIOUS/BREATHING NORMALLY AIRWAY CONTROL.	Age Sex Specific location
If unconscious, NOT breathing normally, go to CPR for appropriate age group.	Chief complaint Pertinent related symptoms Medical/Surgical history, if any Other agencies responding Any dangers to responding units

BACK PAIN

State of New Jersey EMD Guidecards Version 02/16

"Has the patient felt dizzy or fainted?"

"Does the patient have any other medical or surgical history?"

"Is the patient wearing a Medic Alert tag?"
IF YES "What does it say?"

"Does the patient take blood thinners?"

"Is the patient's pain due to an injury or recent fall?"

"Does the patient have Addisons Disease or adrenal insufficiency?"

"Is the patient incontinent of urine or have urinary retention?"

SIMULTANEOUS ALS/BLS

Decreased level of consciousness.

Non-traumatic back pain with prior history of Addisons disease or adrenal insufficiency.

Non-traumatic back pain with prior history of heart problem.

Back pain with fainting or near fainting, patient over 50 years.

BLS DISPATCH

Flank pain/back (Kidney stone). Back pain (non-traumatic). Back pain unspecified. Chronic back pain.

DISPATCH

K

E Y

Q U

E S

т

0

N

S

BACK PAIN Pre-Arrival Instructions

If the pain is due to an injury, tell the patient not to move unless hazards are present.

Nothing to eat or drink.

Have the patient rest in the most comfortable position.

Gather patient medications, if any.

If the patient's condition changes, call me back.

Symptoms of an Addison or "adrenal" crisis include:

- Severe vomiting and diarrhea
- Dehydration
- Low blood pressure
- Loss of consciousness

If not treated, an Addison crisis can be fatal.

Prompts	Short Report		
If unconscious, go to UNCONSCIOUS/BREATHING NORMALLY AIRWAY CONTROL. If unconscious, NOT breathing normally, go to CPR for appropriate age group	Age Sex Specific location Chief complaint Pertinent related symptoms Medical/Surgical history, if any Other agencies responding Any dangers to responding units		

BREATHING PROBLEMS

State of New Jersey EMD Guidecards Version 02/16

E Y Q U E S

0

N S

older.

K

- "Is the patient on asthma medication, or ever used them?"
- "Is the patient able to speak in full sentences?"
- "Is the patient drooling or having a hard time swallowing?"
- "What has changed about their breathing to prompt you to call?"
- "Has the patient ever had this problem before?"
- "How long has this been going on?"
- "Does the patient have to sit up to breathe?"

SIMULTANEOUS ALS/BLS

"What was the patient doing just prior to when he/she became short of breath?"

- "Does the patient have any other medical or surgical history?"
- "Does the patient have any allergies?"

If sudden onset:

"Has the patient been hospitalized recently for childbirth or a broken leg?"

If female,

"Does the patient take medication for birth control?"

BLS DISPATCH

ъ т 0 − □	Any patient complaining of breathing or respiratory difficulty, examples of symptoms may include: Difficulty breathing with chest pain. Unable to speak in full sentences. History of Asthma or respiratory problems. Inhaled substance.
Т	Recent childbirth/broken leg/hospitalization (within 2-3
C	months).
Н	Drooling/difficulty swallowing.
	Tingling or numbness in extremities/around mouth, 35 or

Cold symptoms.
Stufff nose / congestion.
Oxygen bottle empty.
Patient assist.

Long term, no change.

R	D	λТ	1	IN	C	DR		B	LEI	MS	Dro Arrival Instructions
		-					T			W (~)	Pre-Arrival Instructions

Keep patient calm.

Patient may be more comfortable sitting up.

Tell patient not to exert him/herself.

Gather patient medications, if possible.

If the patient's condition changes, call me back.

Prompts	Short Report		
If unconscious, go to UNCONSCIOUS/BREATHING NORMALLY AIRWAY CONTROL.	Age Sex Specific location		
If unconscious, <u>NOT</u> breathing normally, go to CPR for appropriate age group.	Chief complaint Pertinent related symptoms Medical/Surgical history, if any Other agencies responding Any dangers to responding units		

CHEST PAIN/HEART PROBLEMS

State of New Jersey EMD Guidecards Version 02/16

K

Ε

"Where in the chest is the pain located?"

"Does the patient feel pain anywhere else? If so, where?"

"How long has the pain been present?"

"Is the patient sweating profusely?"

"How does the patient act when he/she sits up?"

"Does the pain change when the person breathes or moves?"

"Has the patient ever had a heart problem, heart surgery, a device to help their heart work or a previous heart attack?"

- O Z S	"Is the patient nauseated or vomiting?" "Is the patient weak, dizzy, or faint?"	"Is the patient experiencing rapid heart rate with chest pain?"	
	SIMULTANEOUS ALS/BLS	BLS DISPATCH	
DISPATCH	Patient over 35 with any critical symptom. Decreased level of consciousness. Patient complaining of chest pain with any of the critical symptoms: Short of breath,nausea, diaphoretic (sweating profusely), rapid heart rate, syncope (weak, dizzy or faint) or with cocaine/crack (drug) use.	Patients under 35, without critical symptoms	

CHEST PAIN/HEART PROBLEMS Pre-Arrival Instructions

"Can the patient take aspirin?"

If yes: "Have they had any bleeding from mouth or rectum?"

If no bleeding, advise caller to assist patient to take 1 full size (325mg) adult aspirin or 4 low dose (81mg) tablets. Have the patient **chew** them before swallowing.

"Does the patient have nitroglycerin?"

If yes: "Has the patient taken one?"

if not taken, "Take as the physician has directed" (patient should be seated).

Have the patient sit or lie down, whichever is more comfortable.

Keep patient calm.

Loosen any tight clothing.

Gather patient medications, if any.

If the patient's condition changes, call me back.

STEMI and PCI CENTERS

http://nj.gov/health/ems/documents/special_services/stemi_pci_centers.pdf

Prompts

If unconscious, go to UNCONSCIOUS/BREATHING NORMALLY AIRWAY CONTROL.

If unconscious, <u>NOT</u> breathing normally, go to CPR for appropriate age group.

If the patient has a ventricular assist device, (may be called a VAD, heart pump, RVAD, LVAD, BVAD, or LVAS) **do not perform chest compressions.**

If patient has a pacemaker or internal defibrillator CPR can be performed if needed.

DIABETIC PROBLEMS

K

Ε

Q

U

Ε

S

т

0

N S State of New Jersey EMD Guidecards Version 02/16

"Is the patient on insulin?"
If so, "When did they take their medication?"

"Are they dizzy, weak, or feeling faint?"

"When did the patient last eat?"

"Is the patient complaining of any pain? Where is it located?"

"Does the patient have a glucose meter?" If Yes, "Do you have a current level?" (Range usually between 70 and 180)

"Is the patient sweating profusely?"

"Is the patient acting in their normal manner? If not, "What is different?"

"Has the patient had a seizure?"

SIMULTANEOUS ALS/BLS **BLS DISPATCH** Unconscious/not breathing normally. Awake/alert. D Not feeling well. Decreased level of consciousness. S P Unusual behavior/acting strange. A T C Profuse sweating. Н Seizure.

DIABETIC PROBLEMS **Pre-Arrival Instructions**

Nothing by mouth if the patient is unable to take it by himself/herself.

IF the patient is conscious enough to swallow and the patient's blood glucose level is known and is below 70 mg/dl or the blood glucose level is NOT **KNOWN**, and the patient is acting inappropriately then give juice with 2 to 3 teaspoons of sugar in it.

(Giving this amount of sugar to a person with high blood glucose levels will not hurt them and may help a person with low levels).

Allow patient to find a comfortable position.

Gather patient medications, if any.

If the patient's condition changes, call me back.

Prompts	Short Report		
If unconscious, go to UNCONSCIOUS/BREATHING NORMALLY AIRWAY CONTROL. If unconscious, NOT breathing normally, go to CPR for appropriate age group.	Age Sex Specific location Chief complaint Pertinent related symptoms Medical/Surgical history, if any Other agencies responding Any dangers to responding units		

HEADACHE

K

Ε

Q

U

Ε

S

Т

0

"Does the patient have a headache history?"

"Is the headache different than headaches the patient has had in the past?"

"Did the headache come on suddenly or gradually?"

"What was the patient doing when the headache started?"

"How is the patient acting? If unusual, how?"

State of New Jersey EMD Guidecards Version 02/16

"Does the patient know where they are and who they are?"

"Does the patient have pain anywhere else?" IF YES, "Where?"

"Has the patient had a recent illness, injury or trip to an Emergency Department?" IF YES, "for what?"

"Is the natient wearing a Medic Alert Tag?"

N S	"Does the patient take blood thinners?"	IF YES, "What does it say?"
	SIMULTANEOUS ALS/BLS	BLS DISPATCH
DISPATOH	Headache with these critical symptoms: Decreased level of consciousness. Mental status change. Worst headache ever. Sudden onset. Visual disturbance, with no history of migraines.	Headache without critical symptoms.

HEADACHE Pre-Arrival Instructions

Nothing by mouth.

K

Ε

Q

U

Ε

S

т

0

N S

Allow the patient to find position of comfort.

Gather patients medications, if any.

If the patient's condition changes, call me back.

Prompts Prompts	Short Report
If unconscious, go to UNCONSCIOUS/BREATHING NORMALLY AIRWAY CONTROL. If unconscious, NOT breathing normally, go to CPR for appropriate age group.	Age Sex Specific location Chief complaint Pertinent related symptoms Medical/Surgical history, if any Other agencies responding Any dangers to responding units

OD/POISONING/INGESTIONS

State of New Jersey EMD Guidecards Version 02/16

"Do you have any idea what the patient took?"
Get the name of the product or substance. Contact
Poison Control.

"Was it a prescription medication, nonprescription over-the-counter medication, herbal supplement, street drug or a combination of medications?"

"Has the patient consumed alcohol?"

Combined alcohol and drug overdose.

If cocaine or crack, "Is the patient complaining of any pain?"

"Is the patient having difficulty swallowing?"

"Is the patient acting normally?"
IF NOT, "What is different?"

SIMULTANEOUS ALS/BLS **BLS DISPATCH** OD/Poisoning/Ingestions with these critical symptoms: Drugs intentional/accidental ingestion without D Unconscious/not breathing normally. critical symptoms. Any overdose of medication with altered level of 3rd party report, caller not with patient. S Reported OD, patient denies taking medications or consciousness. P unknown if medications/substance taken. Cocaine/crack with chest pain. A Ingestion of household cleaners, antifreeze, Known alcohol intoxication without other drugs, can T solvents, methanol, cyanide, insecticides. be aroused. C Difficulty swallowing. Н Alcohol intoxication, patient **cannot** be aroused.

OD/POISONINGS/INGESTIONS Pre-Arrival Instructions

If the substance can be identified as Heroin or other opioid.

Heroin •Codeine (Tylenol #3) •Morphine (Kadian, Avinza) Fentanyl (Actiq, Duragesic, Fentora) •Hydrocodone (Vicodin, Lortab, Vicoprofen) •Oxycodone (Percocet, Oxycontin) •Hydromorphone (Dilaudid) •Methadone •Meperidine (Demerol) •Tramadol (Ultram, Ultracet) •Buprenorphine (Buprenex, Suboxone, Subutex)

"Do you have a NARCAN or NALOXONE kit?"

If yes "Have YOU used it as directed?"

If they have not used it, "Use it following the directions on the package."

Keep patient in area/house, if safe.

Get container of substance taken, if at the scene.

Do not force coffee or place patient in shower.

Nothing by mouth, including Ipecac, unless advised by Poison Control.

Monitor patient's breathing and level of consciousness.

If the patient's condition changes, call me back.

Prompts Prompts	Short Report		
If unconscious, go to UNCONSCIOUS/BREATHING NORMALLY AIRWAY CONTROL. If unconscious, NOT breathing normally, go to CPR for appropriate age group. Is Law Enforcement needed? Poison Control Center 1-800-222-1222, or one button transfer)	Age Sex Specific location Chief complaint Pertinent related symptoms Medical/Surgical history, if any Other agencies responding Any dangers to responding units		

PSYCHIATRIC/BEHAVIORAL PROBLEMS

State of New Jersey EMD Guidecards Version 02/16

E Y

K

Q

U

Ε

S

T

0

N S If the caller knows the patient "Is the patient acting in their normal manner?" IF NOT, "What is different or unusual?"

"Is the Patient:

"Acting violent, aggressive, shouting or yelling?"

"Removing their clothing or naked?"

"Sweating profusely?"

"Breathing rapidly or drooling?" (Excited Delirium)

"Is patient a diabetic?"

Consider

DIABETIC PROBLEMS

"Has the patient harmed themself?"

IF YES: (Consider trumatic injury card)

IF NO," Do you think the patient might harm themself? "

"Does the patient have a history of depression?"

"Does the patient have a history of harming them self or others?"

"Has the patient ever attempted suicide?"

"Has the patient recently traveled outside of the state or country"? IF YES: "Where"? (Check ALERTS)

	SIMULTANEOUS ALS/BLS	BLS DISPATCH		
DISPATCH	Decreased level of consciousness. Patient presenting with Extreme violent or aggressive behavior Sweating profusely Removing clothes or naked Rapid breathing, drooling Incoherent shouting or yelling	Lacerated wrist(s) with controlled bleeding. Unusual behavior with a psychiatric history. Known alcohol intoxication without other drugs (can be aroused). Threats against self or others. Police request for stand-by. Patient out of psychiatric medications.		

PSYCHIARTIC / BEHAVIORAL PROBLEMS Pre-Arrival Instructions

Keep the patient in area, if safe.

Keep patient calm, if possible.

If you feel you are in danger, leave the scene.

Gather patient medications, if any.

If suicide is indicated, try to determine the means. Attempt to help the patient using the appropriate Guidecard. Alert responders to hazards such as gas, chemicals, weapons etc.

Suicidal callers may be reluctant to give location. Use interrogation skills, ALI screen, Phase II wireless information and contacting telephone service provider.

Prompts Prompts	Short Report
Psychiatric and behavioral problems are usually not life threatening. However, that can change quickly if the patient is not treated appropriately. Specialized training and resources are available to help assist dispatch and field responders encountering these situations.	Age Sex Specific location Chief complaint Pertinent related symptoms
Consider Crisis Center.	Medical/Surgical history, if any Other agencies responding Any dangers to responding units
Has Law Enforcement been notified? Is there an Excited Delirium Protocol for Law Enforcement and EMS?	

SEIZURES / CONVULSIONS

State of New Jersey EMD Guidecards Version 02/16

"Is the patient still seizing?"

IF YES "How long has the patient been seizing?"

Q

U E

S

T

O

Ν

S

"Has the patient had a seizure before?"

"Is the patient on medication or is he/she a recreational drug user?"

"Has the patient had a recent head injury?"

"Is the patient a diabetic?"

Consider. DIABETIC PROBLEMS

IF PATIENT IS A CHILD:

" Has the child been sick?"

"Does the child have a fever or feel hot?"

IF PATIENT IS FEMALE:

" Is the woman pregnant?"

"Does the patient have a medic alert bracelet on?"
IF YES, "What does it say?"

	SIMULTANEOUS ALS/BLS	BLS DISPATCH	
DISPATCH	Decreased level of consciousness. Not breathing after seizure stops. Extended seizures greater than 5 minutes. Multiple seizures. Febrile seizures. First time seizure or seizure, unknown history. Secondary to drug overdose, diabetic, pregnancy, or recent head injury. Any seizure that is different than normal.	Single seizure with history of seizure disorder	

SEIZURES / CONVULSIONS Pre-Arrival Instructions

Clear area around the patient.

Do not restrain patient.

Do not place anything in patient's mouth.

If patient is a child, remove clothing to cool patient if hot and feverish

After seizure has stopped, check to see if patient is breathing.

IF NO, Determine appropriate age group.

Go to CARDIAC ARREST/DOA instructions for appropriate age group.

IF YES, Have patient lie on side. Monitor breathing.

Gather patient medications, if any.

If the patient's condition changes, call me back.

Prompts Prompts	Short Report
Any seizure with an unknown medical history is assumed to be first time seizure. If unconscious after seizure, go to UNCONSCIOUS/BREATHING NORMALLY AIRWAY CONTROL	Age Sex Specific location Chief complaint Pertinent related symptoms Medical/Surgical history, if any Other agencies responding Any dangers to responding units

SICK PERSON

State of New Jersey EMD Guidecards Version 02/16

"Does the patient feel pain anywhere? If so, where?"

(Consider appropriate card: Back, chest, abdomen)

"Does the patient feel lightheaded or dizzy?"

"Does the patient have Addison's Disease or any other medical or surgical history?"

"What is the patient complaining of?"

"How does the patient look?"

"Have you checked for a medic alert tag? If there is an alert tag, what does it say?"

"Is there insulin in the refrigerator?"

"Has the patient recently traveled outside of the state of country?" IF YES: "Where?" (Check ALERTS)

Flu Symptoms

"Is the patient complaining of:

"Fever, headache. Tiredness, (can be aroused), cough, sore throat, runny or stuffy nose, body aches or diarrhea and vomiting (more common among children than adults)?"

BLS DISPATCH

SII	MU	LI	AN	ΕO	US	AL	5/1	BL:	5

Decreased level of consciousness.

Prior history of Addisons disease or adrenal insufficiency with dehydration, severe vomiting and diarrhea or low blood pressure.

Multiple fainting episodes.

Generalized weakness. Medic alert from alarm company.

Flu symptoms:

(Without critical signs, symptoms or other medical options)

High blood pressure without critical symptoms.

High temperature.

Patient assist.

EY QUEST

П

0

N

S

D

S

Р

A

Т

C

н

K

SICK PERSON Pre-Arrival Instructions

Gather patient medications, if possible. If the patient's condition changes, call me back.

For a more detailed interrogation go to:

INFECTIOUS DISEASE

Symptoms of an Addison's or "adrenal" crisis include:

- Severe vomiting and diarrhea
- Dehydration
- Low blood pressure
- Loss of consciousness

If not treated, an Addison crisis can be fatal.

If the caller is requesting information about the Flu, have them call the NJDHSS Hotline at: 1-800-962-1253

Prompts

If unconscious, go to UNCONSCIOUS/BREATHING NORMALLY AIRWAY CONTROL.

If unconscious, **NOT** breathing normally, go to **CPR** for appropriate age group.

If a specific chief complaint is identified the EMD should use the guidecard that suits the patient's chief complaint.

Age
Sex
Specific location
Chief complaint
Pertinent related symptoms
Medical/Surgical history, if any
Other agencies responding
Any dangers to responding
units

STROKE / CVA

K

Ε

Y

Q

U

E S

т

0

N

S

"When did this start?"

Does the patient have:

"Sudden numbness or weakness of the face, arm or leg?" (Especially on one side of the body.)

"Sudden confusion, trouble speaking (slurring) or understanding?"

"Sudden trouble seeing in one or both eyes?"

State of New Jersey EMD Guidecards Version 02/16

"Sudden trouble walking, dizziness, loss of

balance or coordination?"

"Sudden severe headache?"

"Has the patient ever had a stroke?"

"Has the patient had any recent injury/trauma?"

"A history of diabetes?"

"Any other medical or surgical history?"

	SIMULTANEOUS ALS/BLS	DISPATCH
D-0PAFCH	Unconscious/not breathing normally. Marked change in level of consciousness. New onset of one sided weakness with paralysis, facial droop, slurred speech, confusion, loss of vision,loss of coordination, severe headache.	Past history of stroke (CVA) with no new changes.

STROKE / CVA Pre-Arrival Instructions

Keep patient calm.

K

Ε

Q

U

S

т

0 N S

Don't allow patient to move around.

If unconscious or having difficulty breathing, go to

UNCONSCIOUS AIRWAY CONTROL

Nothing by mouth (to eat or drink).

Gather patient medication, if any.

If the patient's condition changes, call me back.

STROKE CENTERS

http://nj.gov/health/ems/documents/special_services/stroke_centers.pdf

Prompts

If unconscious, go to UNCONSCIOUS/BREATHING NORMALLY AIRWAY CONTROL.

If unconscious, <u>NOT</u> breathing normally, go to CPR for appropriate age group.

Age
Sex
Specific location
Chief complaint
Pertinent related symptoms
Medical/Surgical history, if any
Other agencies responding
Any dangers to responding units

UNKNOWN / PERSON DOWN

State of New Jersey EMD Guidecards Version 02/16

"Are there any obvious injuries?"

"Can you see blood or any other fluid around the patient?"

"Have you checked for a medic alert tag? IF YES "What does it say?"

If the caller knows the patient:

"Has the patient recently traveled outside of the state or country?" IF YES: "Where?" (Check ALERTS)

"Does the patient have Addison's Disease or any other medical or surgical history?"

	SIMULTANEOUS ALS/BLS	BLS DISPATCH	
D	Unconscious/not breathing normally.	Unknown (Third Party Call) without	
S P	Decreased level of consciousness.	indications of unconsciousness.	
A T	Multiple Casualty Incident Criteria.	Patient talking, moving, sitting, or standing.	
C H			

UNKNOWN / PERSON DOWN Pre-Arrival Instructions

If there is no danger, go to patient to see if patient is awake, breathing normally, or moving at all.

Watch for the emergency unit and direct them to the patient.

If the patient's condition changes, call me back.

Prompts Prompts	Short Report
If unconscious, go to UNCONSCIOUS/BREATHING NORMALLY AIRWAY CONTROL. If unconscious, NOT breathing normally, go to CPR for appropriate age group.	Age Sex Specific location Chief complaint Pertinent related symptoms Medical/Surgical history, if any Other agencies responding Any dangers to responding units

CO / INHALATION

State of New Jersey EMD Guidecards Version 02/16

"Is a CO Detector activated?"

"Is patient complaining of:

Headache, confusion,weakness,
fatigue, nausea, vomiting or
dizziness?"

"Is patient breathing normally?"

If NO go to

BREATHING PROBLEMS

Inhalations

"What is the name of the inhaled substance?"

"What is the source of the inhaled substance?"

If a commercial property,

"Is the MSDS sheet available?"

SIMULTANEOUS ALS/BLS	BLS DISPATCH
CO Detector activation with Critical Symptoms:	
Unconscious/LOC/not breathing normally.	Chemicals on patient's skin or clothing, no critical symptoms.
Decreased level of consciousness.	Third party report, caller not with patient.
Inhalation household cleaners, antifreeze, solvents, methanol, cyanide, or insecticides with difficulty swallowing/breathing.	
	CO Detector activation with Critical Symptoms: Unconscious/LOC/not breathing normally. Decreased level of consciousness. Inhalation household cleaners, antifreeze, solvents, methanol, cyanide, or insecticides with

EY QUESTI

O

CO / INHALATION Pre-Arrival Instructions

Get patient to fresh air immedatly.

If unable to go outside, open all doors and windows.

If the caller is unable to move the patient or open windows ask caller to remain ourside until help arrives.

Turn off any appliance with an open flame. (heaters, stoves, fireplaces, etc.)

If the patient's condition changes, call me back.

Prompts	Short Report
CO Detector, Get everyone out of the house.	Age Sex
Consider Poison Control Center (1-800-222-1222, or one button transfer).	Specific location Chief complaint Pertinent related symptoms
Dispatch Fire Department / HAZMAT per local protocol and proceed to HAZMAT	Medical/Surgical history, if any Other agencies responding Any dangers to responding units

CARDIAC ARREST / DOA

State of New Jersey EMD Guidecards Version 02/17

K E Y

Y QUESTION

S

D

S

P

T C If unsure about consciousness

"Does the patient respond to you? Talk to you? Answer questions? Hear you?" "Does the patient move? Flinch? Move arms or legs?"

"Are the pupils fixed and dilated?"

If unsure about breathing:

"Look and see if the chest rises and falls." "Listen for the sound, frequency and description of breaths."

Agonal respirations are often reported as:

gasping, snoring, or gurgling barely breathing moaning weak or heavy occasional

cinvil	1 T A B		\mathbf{IC} \mathbf{A}			
SIMU	LIAN	IEUU	$I \supset A$	LO	D	LO

Unresponsive

Unconscious/not breathing adequately (Agonal) or not at all.

Possible DOA of unknown origin

Delayed response

BLS DISPATCH

FOLLOW LOCAL PROTOCOL CONFIRMED HOSPICE

EXPECTED DEATH

CARDIAC ARREST / DOA Pre-Arrival Instructions

Go to CPR card for the appropriate age group.

Age 8 years and ABOVE

ADULT CPR INSTRUCTIONS

Age 1 year to 8 years

CHILD CPR INSTRUCTIONS

Age 0 to 1 year

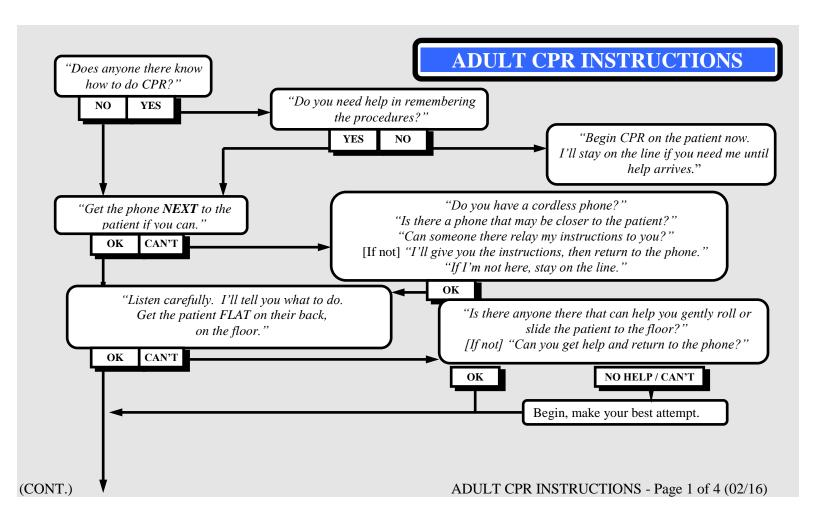
INFANT CPR INSTRUCTIONS

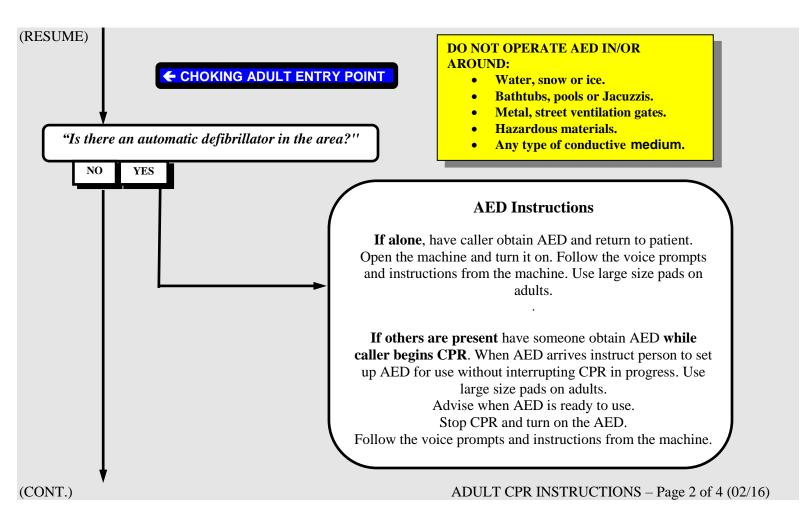
For an adult patient in cardiac arrest after asphyxia (unable to breath), a drug overdose or drowning, CPR should be attempted with rescue breathing.

Go to:

Adult CPR with Rescue Breathing

Prompts	Short Report
Agonal respirations are ineffective breaths which occur after Cardiac Arrest. Indicate the need for CPR. Brief generalized seizures may be an indication of cardiac arrest.	Age Sex Specific location Chief complaint Pertinent related symptoms Medical/Surgical history, if any Other agencies responding Any dangers to responding units





(RESUME)

CPR Instructions

"Kneel at the patient's side and bare the chest, do you see any tubes or wires coming out of the chest or abdomen?"

If YES, STOP- DO NOT START CPR, Go to SPECIAL CONSIDERATIONS on Page 4

If NO

Compressions ONLY

"Put the HEEL of your HAND on the CENTER of their CHEST, between the nipples" "Put your OTHER HAND ON TOP of THAT hand." "PUSH DOWN on the HEELS of your hands, at least 2 inches."

"PUSH HARD AND FAST 100 to 120 times per minutes."

CPR with Rescue Breathing

"Put the HEEL of your HAND on the CENTER of their CHEST, between the nipples" "Put your OTHER HAND ON TOP of THAT hand." "PUSH DOWN on the HEELS of your hands, at least 2 inches." "PUSH HARD AND FAST100 to 120 times per minutes 30 times". "Lift the chin so the head bends back. With your other hand, Pinch the nose shut," "Completely cover their mouth with your mouth. Give 2 breaths of air into the patients lungs—just like you're blowing up a balloon."

If an AED becomes available see AED Instructions on Page 2

If the caller states the patient has a pulse but is not breathing!

Go to SPECIAL CONSIDERATIONS on Page 4

If appropriate, the PSAP may have the caller put their cell phone on "speaker" to help with the timing of the compressions.

Video streaming from the callers cell phone may also be considered by the PSAP.

If there is more than one person present that is willing to perform CPR have them switch with the person doing CPR every 2 minutes

SPECIAL CONSIDERATIONS

Patient has tubes or wires protruding from chest or abdomen:

"Does the patient have a ventricular assist device?" (May be called a VAD, heart pump, RVAD, LVAD, BVAD, or LVAS.)

If YES, Do not perform chest compressions.

If a patient has a pacemaker or internal defibrillator return to CPR instructions.

Patient has a Stoma Breathing Instructions

"Keep the patient's head STRAIGHT."

"COMPLETELY COVER the STOMA with your mouth."

"COVER the patient's MOUTH and NOSE with your hand."
"GIVE TWO RDEATHS OF AIR inflating the patient's

"GIVE TWO BREATHS OF AIR inflating the patient's LUNGS."

"Make sure the CHEST GENTLY RISES."

Patient has a pulse but is not breathing: "Are you willing to do mouth to mouth?"

If yes,. "Lay the patient flat on their back, Bare the chest. Kneel at the patient/s side."

> "Lift the chin so the head bends back. With your other hand, Pinch the nose shut,"

"Completely cover their mouth with your mouth. Give two breaths of air into the patients lungs – just like you're blowing up a balloon."

> "Make sure the chest gently rises. Give one breath every 5 seconds"

Patient has vomited

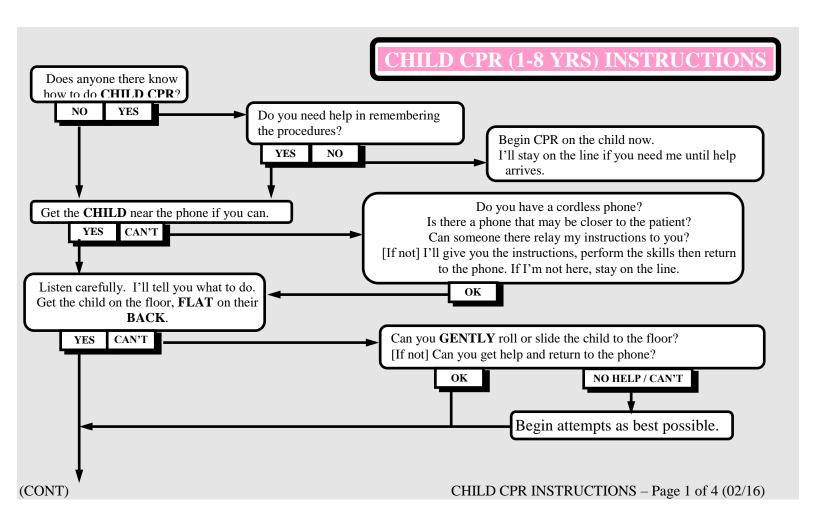
"Turn his/her head to the side."

"Sweep it all out with your fingers before doing mouth-tomouth."

"Resume CPR."

(CONT.)

ADULT CPR INSTRUCTIONS - Page 4 of 4 (02/17)



(RESU

CPR Instructions

"Listen carefully. I'll tell you what to do next."

CPR with Rescue Breathing

"Put the HEEL of your HAND on the CENTER of their CHEST, between the nipples ""Put your OTHER HAND ON TOP of THAT hand.""PUSH DOWN on the HEELS of your hands, at least 2 inches."" PUSH HARD AND FAST100 to 120 times per minutes 30 times". "Lift the chin so the head bends back. With your other hand, Pinch the nose shut," "Completely cover their mouth with your mouth. Give 2 breaths each lasting about 1 second."

Compressions ONLY

"Put the **HEEL** of your **HAND** on the CENTER of their CHEST, between the nipples" "Put your OTHER HAND ON TOP of THAT hand.""PUSH DOWN on the **HEELS** of your hands, at least 2 inches.'

" PUSH HARD AND FAST 100 to 120 times per minutes."

After 2 minutes of CPR

"Is there an automatic defibrillator in the area?" NO

YES

Continue CPR until help arrives or child starts breathing or moving.

CHOKING CHILD ENTRY POINT

If there is more than one person present that is willing to perform CPR have them switch with the person doing CPR every 2 minutes.

CHILD CPR INSTRUCTIONS - Page 2 of 4 (02/17)

(RESUME)

(CONT)

AED Instructions

If alone open the machine and turn it on.

Use **child AED pads** if equipped. (*If using adult pads on* a child be sure they do not touch each other).

Follow the voice prompts and instructions from the machine.

Come back to the phone when the machine tells you to do CPR and I will help you again.

If others are present have someone obtain AED while caller continues CPR. When AED arrives instruct person to set up AED for use without interrupting CPR in progress. Use child AED pads if equipped. (If using adult pads on a child be sure they do not touch each other).

> Advise when AED is ready to use Stop CPR and turn on the AED.

Follow the voice prompts and instructions from the machine.

Come back to the phone when the machine tells you to do CPR and I will help you again.

DO NOT OPERATE AED IN/OR AROUND:

- Water, snow or ice.
- Bathtubs, pools or Jacuzzis.
- Metal, street ventilation grates.
- Hazardous materials.
- Any type of conductive medium.

SPECIAL CONSIDERATIONS

Patient has vomited

"Turn his/her head to the side."

"Sweep it all out with your fingers before doing mouth-to-mouth."

Patient has a Stoma Breathing Instructions

"Keep the patient's head STRAIGHT."

"COMPLETELY COVER the STOMA with your mouth."

"COVER the patient's MOUTH and NOSE with your hand."

"GIVE TWO BREATHS OF AIR each lasting about 1 second into the patients LUNGS."

"Make sure the CHEST GENTLY RISES."

Patient has a pulse but is not breathing: "Are you willing to do mouth to mouth?"

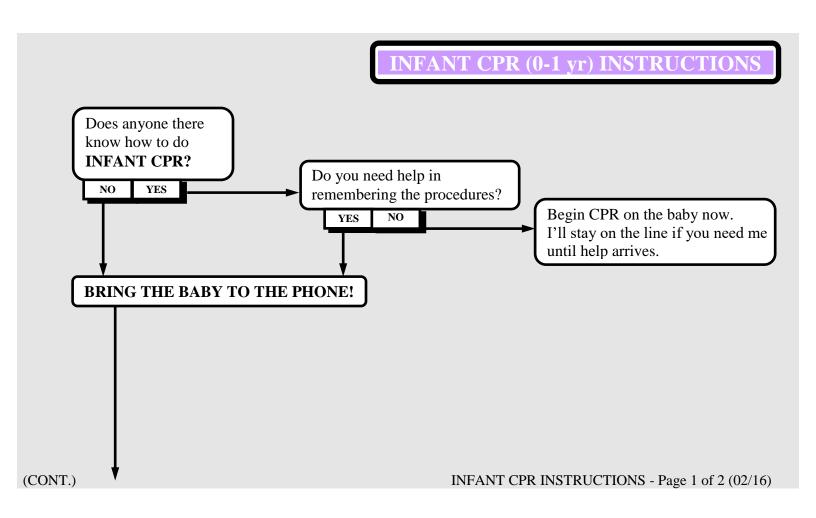
If yes,. "Lay the patient flat on their back, Bare the chest. Kneel at the patient/s side."

> "Lift the chin so the head bends back. With your other hand, Pinch the nose shut,"

"Completely cover their mouth with your mouth. Give two breaths of air into the patients lungs – just like you're blowing up a balloon."

> "Make sure the chest gently rises. Give one breath every 5 seconds"

CHILD CPR INSTRUCTIONS - Page 4 of 4 (02/16)



CPR Instructions

"Listen carefully. I'll tell you what to do next."

"Lay the baby **FLAT** on its back on a hard surface, such as a table or the floor."

CPR with Rescue Breathing

"Put your INDEX AND MIDDLE FINGERTIPS on the CHEST, JUST BELOW the NIPP; LE LINE." "PUSH DOWN least 1 1/2 inches." "Do it 30 times RAPIDLY". "THEN, Tilt the head back SLIGHTLY by LIFTING the CHIN and cover the baby's mouth and nose with your mouth."

"GIVE TWO SMALL PUFFS of air SLOWLY."

"Make sure the baby's CHEST GENTLY RISES with each puff."

"THEN, rapidly pump 30 times, and then give two more SLOW PUFFS."

"KEEP DOING IT UNTIL HELP CAN TAKE OVER or the baby starts to move or breath on its own."

Compressions ONLY

"Put your INDEX AND MIDDLE FINGERTIPS on the CHEST, JUST BELOW the NIPPLE LINE." "PUSH DOWN least 1 1 1/2 inches." "Do it RAPIDLY UNTIL HELP CAN TAKE OVER or the baby starts to move or breath on its own."

(CONT)

INFANT CPR INSTRUCTIONS - Page 2 of 2 (02/17)

CHOKING

State of New Jersey EMD Guidecards Version 02/16

K E "le

Q U E

S

T

О N

S

"Is patient alert?"

"Is the patient able to speak or cry?"

"Describe the breathing."

"Does the chest rise?"

"Does air enter freely?"

"Is the patient turning blue?"

D I S P A	_	٦
I S	D	
S P A		
P A	S	
Α	Р	
	A	
T	T	

SIMULTANEOUS ALS/BLS BLS DISPATCH

Unresponsive/not breathing normally.

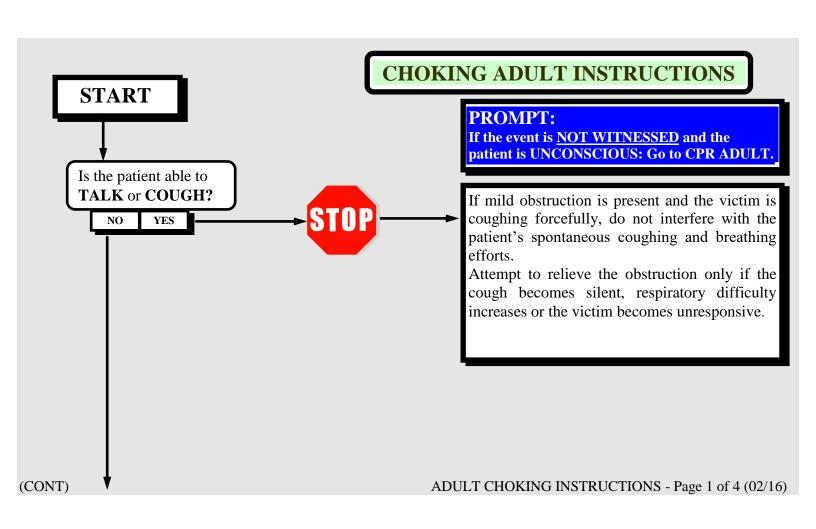
Unable to talk or cry.

Turning blue.

Able to speak or cry.

Exchanging air with no breathing difficulty. Airway cleared, patient assist.

CHOKING **Pre-Arrival Instructions** Go to choking card for the appropriate age group: **ADULT INSTRUCTIONS** Age 8 years and ABOVE Age 1 year to 8 years **CHILD INSTRUCTIONS** Age 0 to 1 year **INFANT INSTRUCTIONS Short Report Prompts** Age Determine age group Sex Specific location Go to CHOKING (OBSTRUCTED AIRWAY) instructions Chief complaint Pertinent related symptoms Medical/Surgical history, if any Other agencies responding Any dangers to responding units





Conscious Patient Instructions

"Listen carefully. I'll tell you what to do next.

Stand **BEHIND** the patient.

Wrap your arms AROUND the waist.*

Make a fist with ONE hand and place the thumb side against the **STOMACH**, in the **MIDDLE**, slightly above the NAVEL.

GRASP your fist with the other hand.

PRESS into the stomach with QUICK, UPWARD thrusts. Repeat thrusts until the item is expelled.

*If unable to reach around waist or if patient is in late stage of pregnancy, reach under the arms and place hands on center of chest.

GRASP your fist with the other hand.

PRESS into chest with QUICK thrusts until item is expelled.

ADULT CHOKING INSTRUCTIONS - Page 2 of 4 (02/16)

(RESUME)

Unconscious Patient Instructions Compressions Only

"Get the patient **FLAT** on their back on the floor."

"Kneel at the patient's side and bare the chest, do you see any tubes or wires coming out of the chest or abdomen?"

If YES, STOP- DO NOT START CPR, Go to ADULT CPR SPECIAL CONSIDERATIONS

"Put the **HEEL** of your **HAND** on the **CENTER** of their **CHEST** between the nipples."

"Put your OTHER HAND ON TOP of THAT hand."

"PUSH DOWN on the HEELS of your hands, at least 2 inches."

"Do it 30 times, PUSH HARD AND FAST."

"Then, PINCH the NOSE SHUT and LIFT the CHIN so the head BENDS BACK."

"LOOK IN THE MOUTH FOR OBJECT. If seen, remove it."

"KEEP DOING IT UNTIL HELP CAN TAKE OVER or the patient starts breathing." GO TO

UNCONCIOUS AIRWAY CONTROL

If an AED becomes available go to ENTRY POINT FROM ADULT CHOKING

If there is more than one person present that is willing to perform CPR have them switch with the person doing CPR every 2 minutes

Unconscious Patient Instructions With Ventilations

"Get the patient **FLAT** on their back on the floor."

"Kneel at the patient's side and bare the chest, do you see any tubes or wires coming out of the chest or abdomen?"

If YES, STOP- DO NOT START CPR, Go to ADULT CPR SPECIAL CONSIDERATIONS. If NO:

"Put the HEEL of your HAND on the CENTER of their CHEST between the nipples."

"Put your OTHER HAND ON TOP of THAT hand."

"PUSH DOWN on the HEELS of your hands, at least 2 inches."

"Do it 30 times, PUSH HARD AND FAST."

"Then, PINCH the NOSE SHUT and LIFT the CHIN so the head BENDS BACK."

'LOOK IN THE MOUTH FOR OBJECT,. If seen, remove it."

"Completely cover their mouth with your mouth."

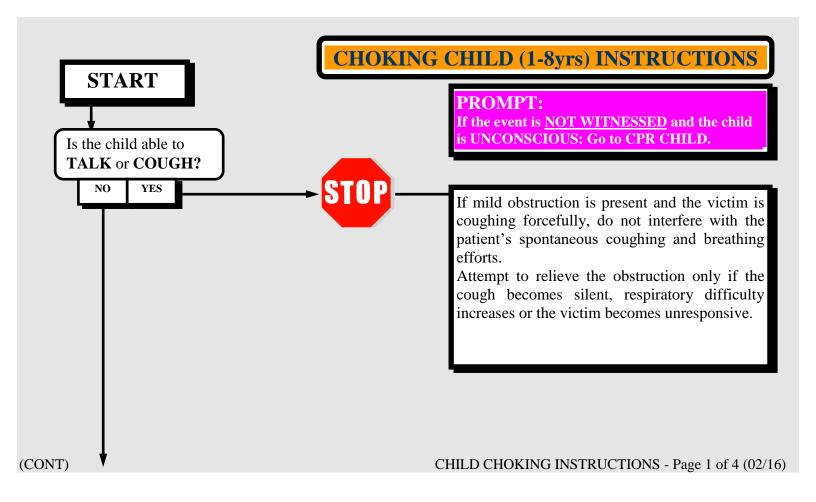
"Give TWO BREATHS each lasting 1 second then PUMP the CHEST 30 times."

"KEEP DOING IT UNTIL HELP CAN TAKE OVER or the patient starts breathing." IF PATIENT STARTS BREATHING GO TO UNCONCIOUS AIRWAY CONTROL

If an AED becomes available go to **ENTRY POINT FROM ADULT CHOKING**

If there is more than one person present that is willing to perform CPR have them switch with the person doing CPR every 2 minutes.

ADULT CHOKING INSTRUCTIONS - Page 4 of 4 (02/16)



(RESUME) **Conscious Patient Instructions** Is the child Listen carefully. I'll tell you what to do next. **CONSCIOUS?** Stand **BEHIND** the child. YES Wrap your arms **AROUND** the waist.* Make a fist with **ONE** hand and place the thumb side against the **STOMACH**, in the **MIDDLE**, slightly above the **NAVEL**. **GRASP** your fist with the other hand. PRESS into the stomach with QUICK, UPWARD thrusts. Repeat thrusts until the item is expelled. *If unable to reach around waist, reach under the arms and place hands on center of chest. **GRASP** your fist with the other hand. PRESS into chest with QUICK thrusts until item is expelled. (CONT)

CHILD CHOKING INSTRUCTIONS - Page 2 of 4 (02/16)

(RESUME)

CPR ENTRY POINT

Unconscious Patient Instructions Compressions Only

"Get the child **FLAT** on their back on the floor."

Put the HEEL of ONE HAND on the CENTER of the child's CHEST, right BETWEEN the NIPPLES.

PUSH DOWN FIRMLY, ONLY on the HEEL of your hand, 2 inches DOWN.

Do it 30 times, PUSH HARD AND FAST.

Then, PINCH the NOSE SHUT and LIFT the CHIN so the head TILTS BACK.

OPEN THE MOUTH. If you see something, try to sweep it out. **DON'T** push the object backwards.

"KEEP DOING IT UNTIL HELP CAN TAKE OVER or the patient starts breathing." GO TO

UNCONSCIOUS AIRWAY CONTROL

If an AED becomes available go to

ENTRY POINT FROM CHILD CHOKING

Unconscious Patient Instructions Compressions and Ventilations

"Get the child **FLAT** on their back on the floor."

Put the HEEL of ONE HAND on the CENTER of the child's CHEST, right BETWEEN the NIPPLES.

PUSH DOWN FIRMLY, ONLY on the HEEL of your hand, 1½ inches DOWN.

Do it 30 times. PUSH HARD AND FAST.

Then, PINCH the NOSE SHUT and LIFT the CHIN so the head TILTS BACK.

OPEN THE MOUTH. If you see something, try to sweep it out. **DON'T** push the object backwards.

"Completely cover their mouth with your mouth"

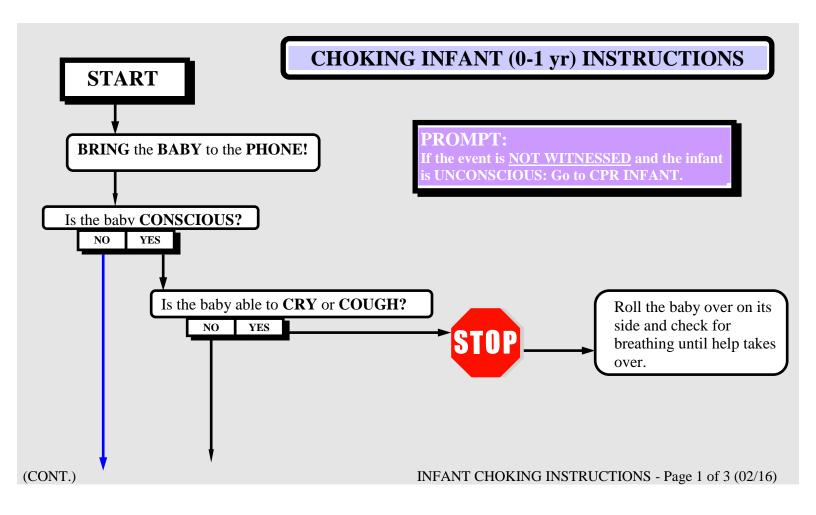
"Give TWO BREATHS each lasting 1 second, then PUMP the CHEST 30 times."

"KEEP DOING IT UNTIL HELP CAN TAKE OVER or the patient starts breathing."

GO TO UNCONSCIOUS AIRWAY CONTROL

If an AED becomes available go to ENTRY POINT FROM CHILD CHOKING

CHILD CHOKING INSTRUCTIONS - Page 4 of 4 (02/16)



(RESUME)

Conscious Patient Instructions

Listen carefully. I'll tell you what to do next.

Remove any clothing from the baby's chest, then **PICK UP** the baby.

Do that, and come back to the phone. If I am not here, STAY ON THE LINE.

Turn the baby **FACE DOWN** so it lies along your forearm; **SUPPORT** the baby's **JAW** in your **HAND**.

Lower your arm onto your thigh so that the baby's head is **LOWER** than its chest.

Use the **HEEL** of your other **HAND** to strike the **BACK 5 times FIRMLY**, right between the shoulder blades.

Do that, and come back to the phone.

SANDWICH the baby between your forearms, **SUPPORT** the head, and then turn the baby onto its back.

Put your INDEX AND MIDDLE FINGERS directly BELOW the baby's NIPPLES.

Push down 1½ inches, 5 TIMES. Do that, and come back to the phone.


"Continue until Infant can breathe, cough or cry. Then monitor consciousness and breathing."

IF INFANT BECOMES UNRESPONSIVE

(CONT)

INFANT CHOKING INSTRUCTIONS - Page 2 of 3 (02/16)

(RESUME)



ROLL the baby on their SIDE and CHECK BREATHING until help takes over.

Listen carefully. I'll tell you what to do. Lay the baby **FLAT** on its back on a hard surface, such as the floor or a table, and then **BARE** the baby's chest.

Do that then come back to the phone. If I'm not here, stay on the line.

Put your INDEX AND MIDDLE FINGERTIPS on the CHEST, right BELOW the NIPPLE LINE.

PUSH DOWN 1 1/2 INCHES. Do it 30 TIMES, HARD AND FAST.

THEN, Tilt the head back SLIGHTLY by LIFTING the CHIN.

LOOK INTO THE BABY'S MOUTH, if you see anything try to remove it with your little finger by sweeping it out. **DON'T** push the object backwards.

GIVE TWO SMALL PUFFS of air SLOWLY.

THEN, rapidly pump thirty more times.

LOOK INTO THE BABY'S MOUTH, if you see anything try to remove it with your little finger by sweeping it out. **DON'T** push the object backwards.

Then give two more **SLOW PUFFS**.

KEEP DOING IT UNTIL HELP CAN TAKE OVER. I'll stay on the line.

DROWNING (POSSIBLE)

State of New Jersey EMD Guidecards Version 02/16

"Has the patient been removed from the water?"

IF YES

"Is the patient on land or in a boat?"

"How long was the patient under water?"

"Is this a scuba diving accident?"

"What was the patient doing before the accident?"

If the caller is in a car sinking in water or stuck in rising water go to

VEHICLE IN WATER

SIMULTANEOUS ALS/BLS

Unconscious, not breathing normally.

Difficulty breathing.

Scuba diving accident.

Diving accident (possibility of C-spine injury).

Fractured femur (thigh).

BLS DISPATCH

Patient not submerged.

Patient coughing.

Other injuries without critical symptoms.

Minor injury (lacerations/fractures).

DISPATCH

Ε

Q

U

E S

0

N S

DROWNING (POSSIBLE) Pre-Arrival Instructions

Do not attempt to rescue patient, unless trained to do so.

Do not move patient around.

Gather patient medications, if possible.

If the patient's condition changes, call me back.

Keep patient warm.

Prompts Prompts	Short Report	
If unconscious, go to UNCONSCIOUS/BREATHING NORMALLY AIRWAY CONTROL. If unconscious, NOT breathing normally, go to CPR for appropriate age group. Are boats needed? Is SCUBA team needed?	Age Sex Specific location Chief complaint Pertinent related symptoms Medical/Surgical history, if any Other agencies responding Any dangers to responding units	

ELECTROCUTION

Ε

Q

U

S T I

0

S

State of New Jersey EMD Guidecards Version 02/16

"What was the source of the electricity?" (Small household appliance(110 volt AC), dryer, stove, (220 volt AC) or industrial equipment (high voltage DC).

"Is patient still in contact with the source?" IF YES, "Do you know how to turn off the electricity?"

After patient is removed from electrical circuit check breathing and level of consciousness Go to appropriate guidecard.

"Are there any other injuries?"

IF YES "What are they?"

Go to appropriate Guidecard.

	SIMULTANEOUS ALS/BLS	BLS DISPATCH
DISPATCH	Decreased level of consciousness. Unable to remove patient from electrical circuit. Multiple Casualty Incident Criteria. Burns to airway, nose, or mouth. Burns over 20% of body surface. Burns from 220 volt or higher source. 2 nd & 3 rd degree burns (partial or full thickness) to Palms (hands), Soles (feet) or Groin. Reported DOA until evaluation by responsible party.	Household electrical shock without critical symptoms.

ELECTROCUTION

Pre-Arrival Instructions

Beware of liquid spills or ground moisture that could conduct electricity

Do not touch the patient(s) if they are in contact with the source of electricity.

If it is safe to do so, turn off the power.

If the patient's condition changes, call me back.

If patient has visible burn injuries go to and determine extent of injuries.

BURNS

Prompts	Short Report
If unconscious, go to UNCONSCIOUS/BREATHING NORMALLY AIRWAY CONTROL. If unconscious, NOT breathing normally, go to CPR for appropriate	Age Sex Specific location Chief complaint
age group. If outside electric wires or meters are involved, notify electric utility.	Pertinent related symptoms Medical/Surgical history, if any Other agencies responding Any dangers to responding units
Is Fire Department needed?	and the second s

PREGNANCY / CHILDBIRTH

State of New Jersey EMD Guidecards Version 02/16

"Is this the first pregnancy"?

If this is not the first pregnancy,

"How long was she in labor before delivery with her other pregnancies?"

"Were there any complications?"

"Was the delivery vaginal or surgical?"

"How far along is she?"

Q

U

Ε

S

O

N S If less than 20 weeks: "Has there been any

discharge of blood or tissue?"

"Has she had any problems during pregnancy or anticipated problems?"

"Is she having cramping pains that come and go?"

IF YES, "How often?"

(Time from beginning of contraction to beginning of next contraction).

	SIMULTANEOUS ALS/BLS			
D I S P A T C H	Imminent delivery OR Delivery. Vaginal bleeding with fainting. Fainting/near fainting with patient sitting up. Prior history of complicated delivery. Bleeding, greater than 20 weeks pregnant. Premature active labor greater than 4 weeks premature. Abdominal injury, if greater than 20 weeks pregnant. Seizure. Multiple births.			

BLS DISPATCH

Delivery not imminent.

Vaginal bleeding without fainting if under 20 weeks pregnant.

Abdominal injury, if less than 20 weeks pregnant. Water broke.

Pregnant less than 20 weeks or menstrual with any of the following:

Cramps Pelvic Pain Spotting

PREGNANCY / CHILDBIRTH Pre-Arrival Instructions

Have the patient lie down on her left side.

Keep the patient warm.

Watch for the baby's head to show.

If the patient feels the urge to go to the bathroom, do not allow her to use the toilet!

If patient was on the toilet and noticed discharge of blood or tissue:

"Do not flush toilet or dispose of used pads."

If post delivery:

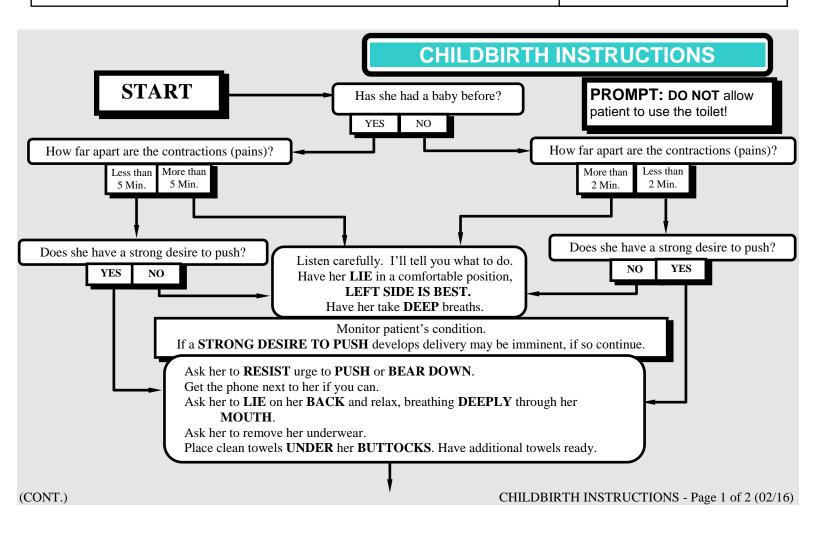
"Is the baby breathing?"

If NO go to. INFANT CPR INSTRUCTIONS

Gather patient medications, if any.

If the patient's condition changes, call me back.

Prompts	Short Report	
Imminent delivery (Regular contractions at 1-2 minute intervals and an urge to push or bear down) and post delivery, go to CHILDBIRTH INSTRUCTIONS Miscarriage is defined as the loss of a pregnancy before 20 weeks of gestation. May include bleeding, abdominal cramps, lower back pain and/or discharge of tissue.	Age Sex Specific location Chief complaint Pertinent related symptoms Medical/Surgical history, if any Other agencies responding Any dangers to responding units	



(RESUME)

<>< If she starts to deliver (water broken, bloody discharge, baby's head appears) >>>

The baby's head should appear first. **CRADLE** it and the rest of the baby as it is delivered.

DO NOT PUSH OR PULL.

There will be water and blood with delivery. THIS IS NORMAL.

When the baby is delivered, CLEAN out its MOUTH and NOSE with a CLEAN, DRY CLOTH.

DO NOT attempt to CUT or PULL the cord.

Wrap the baby in a dry blanket, a towel, or whatever is handy, and place it between the mother's legs on the floor. Massage the mother's lower abdomen very gently.

If the baby **DOES NOT** start breathing on its own, rub its back or gently slap the soles of its feet.

If the baby **DOESN'T** begin breathing **IMMEDIATELY**, come back to the phone.

COMPLICATIONS with delivery

Baby delivered and BREATHING

Baby delivered and **NOT BREATHING**

GO TO CHOKING INFANT INSTRUCTIONS

<< When the placenta (tissue on the other end of the umbilical cord) is delivered.>>

WRAP IT. This delivery may take as long as twenty minutes. Keep the placenta LEVEL or SLIGHTLY ABOVE the baby.

<< If there are complications (leg, arm, buttocks, or umbilical cord presenting) >>

REASSURE the mother. Tell her you have dispatched aid.

Ask her to remain on her BACK with her KNEES BENT.

Ask her to **RELAX** and **BREATHE** through her **MOUTH.**

Tell her **NOT TO PUSH**.

CHILDBIRTH INSTRUCTIONS - Page 2 of 2 (02/16)

UNCONSCIOUS / FAINTING

"What was the patient doing before they became unconscious?"

"Is this the first time today the patient has been unconscious?"

"Has the patient taken any alcohol, medication or recreational drugs?"

If YES, go to OD/POISONING/INGESTIONS

State of New Jersey EMD Guidecards Version 02/16

Fainting

"How does the patient act when they sit up?

"Is the patient able to respond to you and follow simple commands?"

"Does the patient have any medical or surgical history?"

"Does the patient have a medic alert tag?" If YES, "What does it say?"

SIMULTANEOUS ALS/BLS

Unconscious/not breathing normally.

Multiple fainting (syncopal) episodes (same day).

Confirmed unconscious/unresponsive.

Combined drugs and alcohol overdose.

Fainting associated with: Headache, Chest pain/discomfort/palpitations, Diabetic, GI/Vaginal Bleeding, Abdominal pain, Sitting/Standing, or

continued decreased level of consciousness. Single fainting if over 50 years.

Alcohol intoxication, can not be aroused.

BLS DISPATCH

Unconscious, but now conscious without critical symptoms.

Unconfirmed slumped over wheel.

Conscious with minor injuries.

Known alcohol intoxication without other drugs, can be aroused.

Near Syncope (fainting) without critical criteria.

D S P Α T C

K

Ε

Q

U

Ε

0

N S

UNCONSCIOUS / FAINTING Pre-Arrival Instructions

Have patient lie down.

If patient is vomiting, lay patient on side.

Monitor patient's breathing.

Do not leave patient, be prepared to do CPR.

Gather patient's medications, if possible.

If the patient's condition changes, call me back.

Agonal respirations are often reported as:

gasping, snoring, or gurgling

barely breathing

moaning, weak or heavy

occasional

Brief generalized seizures may be an indication

of cardiac arrest.

Prompts	Short Report	
Go to UNCONSCIOUS/BREATHING NORMALLY AIRWAY CONTROL.	Age Sex Specific location	
If unconscious, NOT breathing normally, go to CPR for appropriate age group.	Chief complaint Pertinent related symptoms Medical/Surgical history, if any Other agencies responding Any dangers to responding units	

(NON-TRAUMA) BREATHING NORMALLY

UNCONSCIOUS PATIENT AIRWAY CONTROL INSTRUCTIONS

"Listen carefully. I'll tell you what to do."

"Extend one of the victim's arms above the head and roll the body to the side so the victim's head rests on the extended arm. Bend both legs to stabilize the victim. Check for normal breathing until help takes over."

"Watch for the chest to rise and fall."

"Put your cheek next to the nose and mouth to listen and feel for the air movement."

Patient vomits. Patient stops breathing normally.

GO TO CPR INSTRUCTIONS FOR AGE

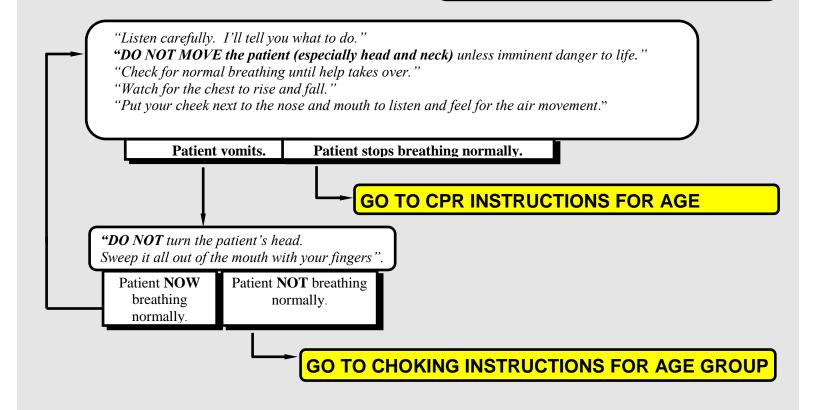
"Sweep it all out of the mouth with your fingers."

Patient breathing normally.

GO TO CHOKING INSTRUCTIONS FOR AGE GROUP

(TRAUMA) BREATHING NORMALLY

UNCONSCIOUS PATIENT AIRWAY CONTROL INSTRUCTIONS



UNCONSCIOUS AIRWAY CONTROL - Page 2 of 2 (02/16)

HAZMAT INCIDENT GUIDE

"Where is the emergency?" Actual incident location, direction of travel, best access if applicable:

"Are you in a safe location?" If YES: continue questioning.

If NO: advise caller to move to safe location and call back.

"What happened?" (Type of hazardous material) Explosion, Odor Complaint, Fire, Air release, Motor Vehicle Accident, Illegal dumping, Leak / Spill, Abandoned container / materials, Other.

State of New Jersey EMD Guidecards Version 02/16

"Are there any injuries?" IF YES:

> How many people are injured? What is the nature of the injuries?

Refer to appropriate medical guidecard or local protocol for MASS CASUALTY INCIDENT.

"What is the name and/or ID # of material?"

Use DOT Guidebook or NLETS to obtain information about substance.

EMERGENCY MEDICAL DISPATCH

Hazardous Materials Agency Dispatch

Refer to the appropriate medical guidecard or follow local protocol for Mass Casualty Incident.

Notify County and all applicable agencies (NJDEP, Local and/or County OEM, etc.) per local protocol.

Q 0

D

SP

C

HAZMAT INCIDENT GUIDE Pre-Arrival Instructions

If you are not in a safe location, leave the area and call back.

Gather available chemical information.

Deny entry to affected area. Secure premises, isolate area.

Isolate injured from scene if safely possible.

Prompts	Short Report
Amount spilled or released:	Incident location
State of material: Solid Liquid Gas	Access route
Size / Type of container:	Type of HazMat incident Number and nature of
Is the release continuous, intermittent, or contained? Entering a waterway, a storm drain or sewer?	injuries Release type Wind direction
Have personnel been evacuated? YES NO	wind direction
Are there any emergency responders or HAZMAT trained personnel on the scene? fire brigade security other	
Is chemical information available for responders? (I.e.: MSDS, Hazardous Substance Fact Sheet.	
IF YES: Please have it ready for the emergency responders.	
Wind Direction: N S E W (If not available from caller, obtain from weather service)	

INFECTIOUS DISEASE

State of New Jersey EMD Guidecards Version 02/16

"Is the patient complaining of, "fever, headache, tiredness, (can be aroused) cough, sore throat, runny or stuffy nose, body aches, diarrhea or vomiting (more common among children than adults)?" Q U E S T Check breathing: "Is the patient short of breath or unable to speak in complete sentences?" **Recent Travel** 0 "Has the patient traveled outside of their normal area within the last

"Is there any unusual bleeding from any part of the body?" IF YES: "Where?"

"Does the patient have a rash or blister on their body?" IF YES: "Where?"

"Is the patient sensitive to light?"

N S	month?" If so: "Where?"	Check the ALERT Card for current conditions.
	SIMULTANEOUS ALS/BLS	BLS DISPATCH
DISPATCH	Difficulty breathing Uncontrolled bleeding Decreased level of consciousness	NO critical symptoms

INFECTIOUS DISEASE Pre-Arrival Instructions

Don't allow the patient to move about.

Nothing to eat or drink.

Keep the patient isolated. Prevent additional people from close contact.

Gather patient's medications, if possible.

Try to obtain names of people who have been in close contact with the patient. If they are present ask them to remain until emergency services arrive to obtain their information.

Prompts	Short Report
Advise ALL responding units (including the initiating agency) of the signs and symptoms of patient and the need for P.P.E. Check ALERTS. If patient signs and symptoms match those of current ALERT advise reponders and follow any protocals indicated.	Age Sex Specific location Chief complaint Pertinent related symptoms Medical/Surgical history, if any Other agencies responding Any dangers to responding units

VEHICLE IN WATER

State of New Jersey EMD Guidecards Version 02/16

"What kind of water are you in?"
River, lake or flooded roadway

"Is the car sinking?"

"Can you open the vehicle doors?"
If NO

"Can you open the vehicle windows?"

If NO go to Pre Arrival Instructions

If the caller is a witness ask if they can relay instructions to occupants of the vehicle. If so go to Pre-Arrival Instructions

	SIMULTANEOUS ALS/BLS	BLS DISPATCH
DISPATC	Vehicle in water sinking, submerged or stuck in fast moving water.	Vehicle in still water, not sinking, water not rising.

EY QUESTIONS

VEHICLE IN WATER Pre-Arrival Instructions

Vehicle in still water

"Open vehicle doors or windows, exit vehicle and wade to shore.

If unable to wade to shore "Exit vehicle and go to vehicle roof."

Vehicle in water and sinking "Release your seatbelts and open the windows. If your windows will not open, try to break them. Hit the corner of the window with a key, seat belt buckle or metal headrest post. Exit through the window and get onto the roof of the vehicle."

Vehicle is under the water

"If you are unable to open a window there should be enough air for the minute or two that it will take to prepare to escape. When the car is nearly full of water, take a deep breath and push a door open, you may need to do this with your feet. Exhale slowly as you swim to the surface."

Prompts	Short Report
If vehicle is sinking or in fast moving water concentrate on getting the occupants out of the vehicle and onto the roof. Once on the roof, verify location. Consider need for boats, SCUBA or Tactical/Rapid Water Rescue.	Specific location Number of occupants Any dangers to responding units

GUIDELINES TO REQUEST AN ON-SCENE HELICOPTER

Air transportation should be considered when emergency personnel have evaluated the individual circumstances and found any one of the following situations present.

ENVIRONMENTAL FACTORS

- The time needed to transport a patient by ground to an appropriate facility, IF OVER 30 MINUTES, poses a threat to the patient's survival and recovery.
- Weather, road, and traffic conditions would seriously delay the patient's access to Advanced Life Support (ALS).
- Critical care personnel and equipment are needed to adequately care for the patient during transport.
- Falls of 20 feet or more.
- Motor vehicle crash (MVC) of **20 MPH** or more without restraints.
- Rearward displacement of front of car by 20 inches.
- Rearward displacement of front axle.
- Compartment intrusion, including roof: >12 inches occupant site;
 >18 inches any site.
- Ejection of patient from vehicle.
- Rollover.
- Deformity of a contact point (steering wheel, windshield, dashboard).
- Death of occupant in the same vehicle.
- Pedestrian struck at 20 MPH or more.

INDICATORS OF SEVERE ANATOMIC OR PHYSIOLOGIC COMPROMISE

- Unconsciousness or decreasing level of consciousness.
- Systolic blood pressure less than 90 mmHg.
- Respiratory rate less than 10 per minute or greater than 29 per minute
- Glasgow Coma Score less than 10.
- Compromised airway.
- Penetrating injury to chest, abdomen, head, neck, or groin.
- Two or more femur or humerus fractures.
- Flail chest.
- Amputation proximal to wrist or ankle.
- Paralysis or spinal cord injury.
- Severe burns.

1-800-332-4356 REMCS (Newark)

